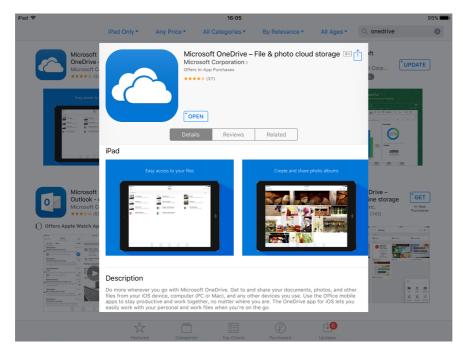


# Guide to Installing and Using OneDrive on your iPad or iPhone

## Installing

The iOS OneDrive app is available in the App Store. Type OneDrive into the search box to find the app. Instructions are identical for all iOS devices, screenshots for iPad shown.

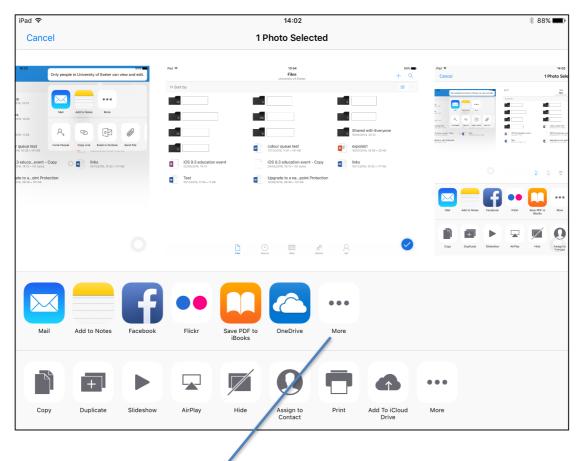


Once OneDrive is installed and opened it will ask you to log into your University OneDrive account. Your University of Exeter OneDrive files and SharePoint Sites are displayed ready to use.

iPad 🗢	13:54	·	88% 🔳
	Files University of Exeter		+ 9
	University of Exeter		
1↓ Sort by			
13	4	5	
0	118	1	
14	6	O Shared with Everyone 15/04/2014, 23:12	
17	colour queue test 17/11/2016, 11:01 • 141 KB	expolab1 18/07/2016, 16:36 • 33 KB	
iOS 9.3 education event 02/06/2016, 14:15	iOS 9.3 education event - Copy 24/05/2016, 18:13 • 151 bytes	links 10/11/2016, 10:32 • 171 КВ	
Test 15/11/2016, 11:04 + 11 KB	Upgrade to a nepoint Protection 10/06/2016, 09:36 + 121 KB		
	Files Becent Sites Shared	A Me	

## Saving to OneDrive

Tap the 'ShareSheet' icon in *any app* to save directly to OneDrive. In the screenshot below a photo is selected from the photos app. Tap OneDrive to save. If the OneDrive icon does not appear, then tap 'More ...' and turn on the 'OneDrive' activity using the slider.



Activities	Done
Mail	
Add to Notes	
Twitter	
Facebook	
Flickr	
Save PDF to iBooks	
Outlook	
Skype	
OneNote	
OneDrive	
	Mail   Add to Notes   Twitter   Facebook   Flickr   Save PDF to iBooks   Outlook   Skype   OneNote

Tap 'Upload to OneDrive' to save...

IMG_0007.PNG	IV DI EXeler Italia
IMG_0008.PNG	
IMG_0009.PNG	
IMG_0010.PNG	
ING_0011.PNG	
d.j.davies@exeter.ac.uk	>
Files	>
🗥 Upload to OneDrive	

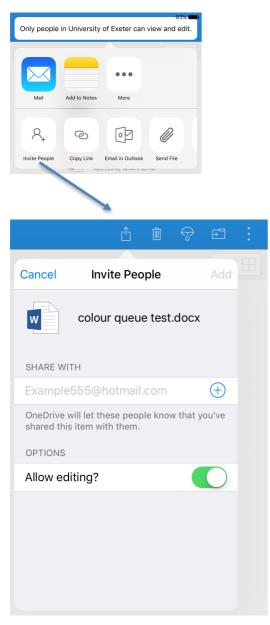
# Editing Office files directly

You can connect to your University OneDrive storage directly from Office365 apps, allowing you to load, save & perform simple sharing of files without swapping between apps.

iPad ᅙ				16:19	94% 📖
DD		OneDrive - Ursity of Exeter D.J.Davies@exeter.ac.uk		>	
Darren		OneDrive - Personal		>	
Ð	S	SharePoint	W	colour queue test Davies, Darren   15:28	
New		iPad		File	
Recent	+	Add a Place		Q+ Share >	
<u>S</u>	•••	More	W	links [] Rename	
Shared					
-				i Properties >	
Open					
				>	
				Shared with Everyone >	
			w	Test Davies, Darren   Yesterday, 11:04	
Office Apps				>	
			w	Upgrade tot Protection	

## Sharing

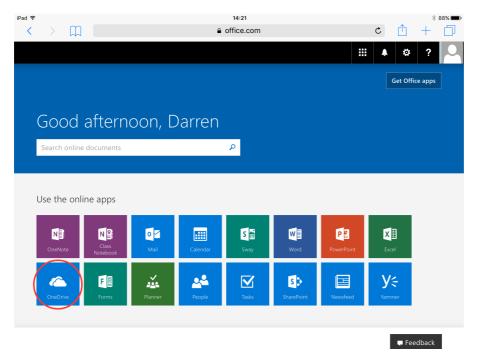
It is possible to share files using the OneDrive or Office365 apps, however these sharing options are more limited. For advanced sharing options, see the section on 'advanced sharing'.



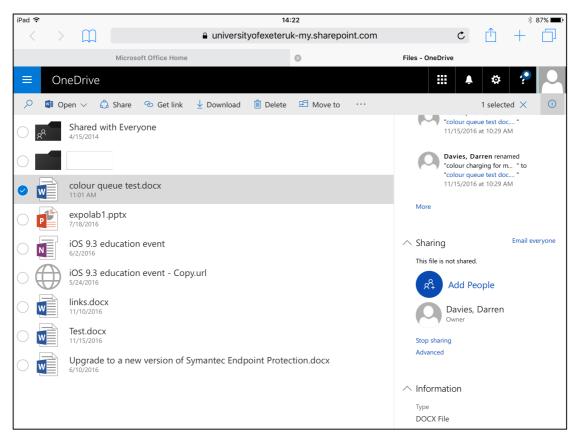
### **Advanced Sharing**

Setting up advanced sharing options or restoring files are tasks best done from O365 on the web. If you are not already logged in, go to

http://office365.exeter.ac.uk/ and tap on the OneDrive link from the O365 menu. It would be a good idea to save this link as a favourite website for future access.



Long tap the file you'd like to share and tap the 'info' icon, scroll down to show the sharing options...



Files can be shared with multiple people, each person can be added with View or Edit rights, either requiring sign-in or not.

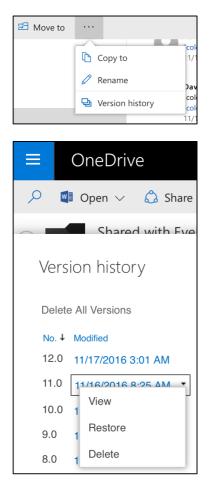
Only shared with	you	
Invite people	Enter a name or email address	✓ Can edit
Get a link		Can view
Shared with	Add a message here	
	Require sign-in	
	Send an email invitation	

Also, a public link can be shared, including a link that requires no sign-in. This can be useful if you need a public live view only web link.

Share 'coloui	r queue test'
Only shared with	you
Invite people	Edit link - no sign-in required
Get a link	Restricted link - Only specific people can open this link (created)
Shared with	View link - University of Exeter account required
	Edit link - University of Exeter account required
	View link - no sign-in required
	Edit link - no sign-in required
	Close

## **Restoring Files**

From the web OneDrive interface Long Tap a file and tap 'Version history' from the 'More ...' button to show earlier versions of a file. Tap an earlier version and choose 'Restore'. Ten versions of file changes are stored.



Files can also be restored using the OneDrive 'Recycle bin'

≡	OneDrive		
Davies	, Darren		
Files			
Recent			
Shared with me			
Recycle bin			
Group	s +		
Groups bring teams together. Join one or create your own.			
ightarrow Browse Groups			
+ Create Groups			